

# WARDROBE

## **Product Catalogue**

JANUARY 2014

49 Esther Street, Belmont WA 6104

₽: (08) 9479 3433 **E:** sales@comsupply.com.au

COMSUPPLY.COM.AU

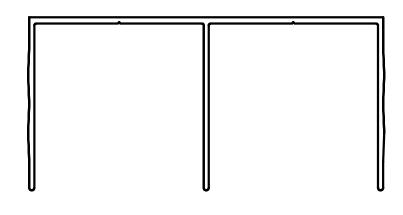
## INDEX

Extrusions	1-3
Colour Chart	4
Accessories	5-6
Cutting Sheets	7-9

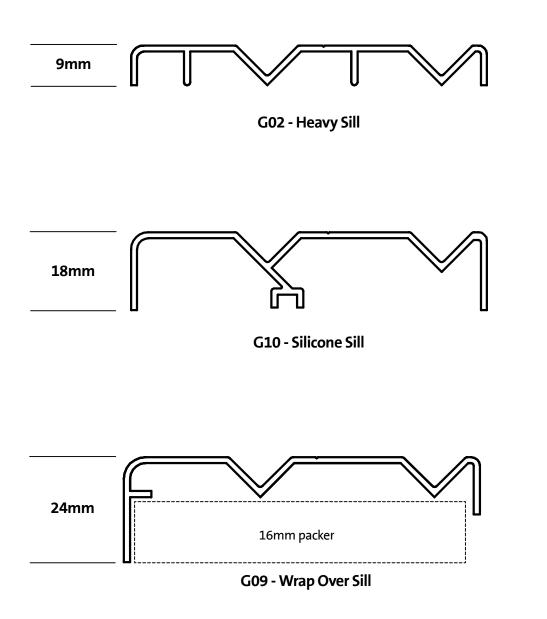


## **EXTRUSIONS**





G01 - Head

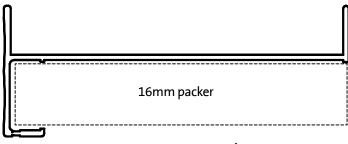




**?:** (08) 9479 3433 E: sales@comsupply.com.au



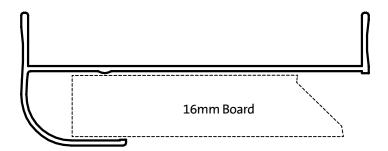




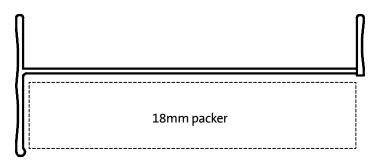




G04 - Channel Jamb



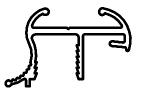
G13 - Curved Jamb

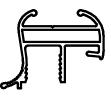


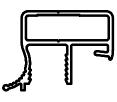
G12 - Flanged Jamb











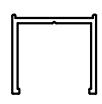
G05 - Stile

G11 - Super Stile

G14 - Square Line Stile

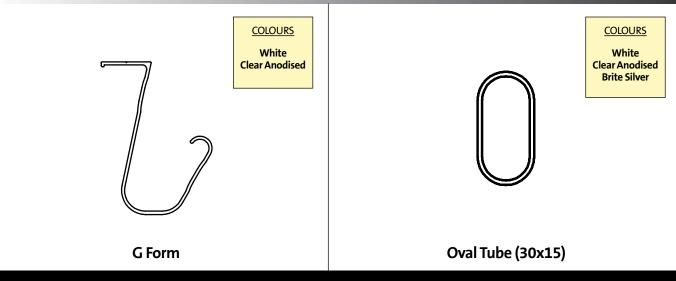


G06 - Rail



G07 - Wall Channel

### HANGER RAIL






**P:** (08) 9479 3433 sales@comsupply.com.au






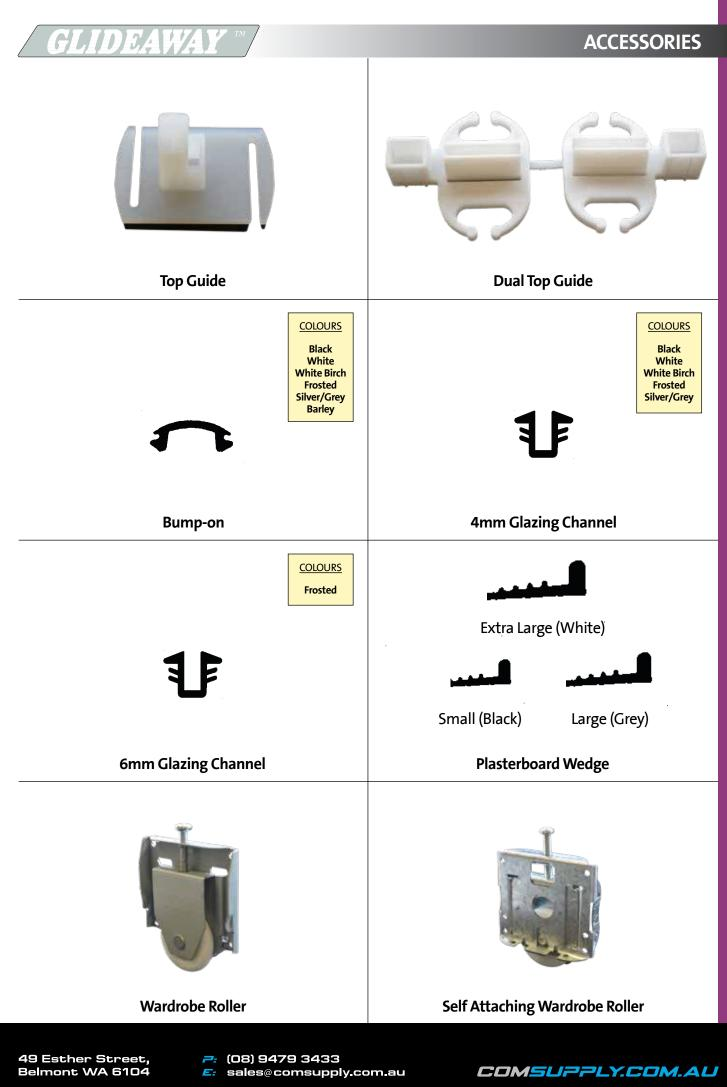
## **Powdercoat Colours**

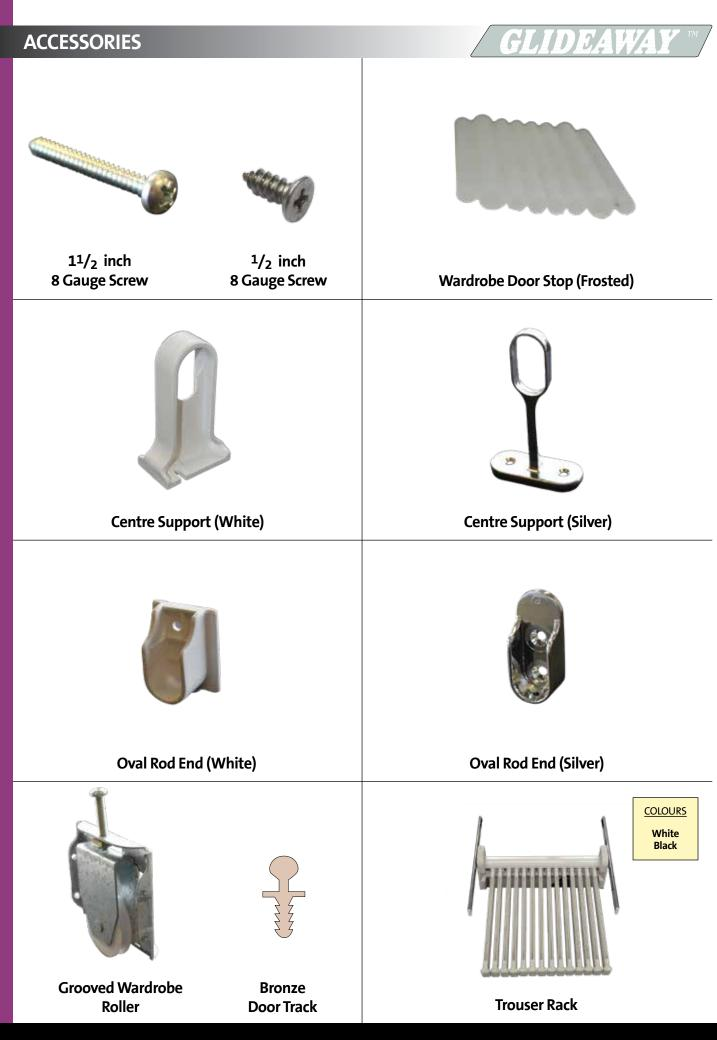


## **Anodised Colours**









COMSUPPLY



## **CUTTING SHEETS**

#### CHANNEL JAMB/HEAVY SILL (G02)



Form

#### THESE CUTTING SIZES ARE A GUIDE ONLY **FABRICATOR TO CHECK SIZES**

	Qty	Cutting Size
		_
Channel Jamb G04		
Heavy Sill G02		
Head G01		

Stile G05
Top Rail G06
Bottom Rail G06

Panel	Height
Size	Width

	2 Doors	
Qty	Cutting Size	Form

	JIZC	
4		H-44
2		W/2-30
2		W/2-30

2	H-78
	W/2-14

	3 Doors	
Qty	Cutting Size	Form
6		H-44
3		W/3-24
3		W/3-24

3	H-78
	W/3-8

	4 Doors	
Qty	Cutting Size	Form
8		H-44
4		W/4-22
4		W/4-22

4	H-78
	W/4-6

Stile G05
Top Rail G06
Bottom Rail G06

Panel	Height
Size	Width

Stile G05
Top Rail G06
Bottom Rail G06

Panel	Height
Size	Width



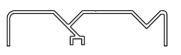




#### **CUTTING SHEETS**



#### THESE CUTTING SIZES ARE A GUIDE ONLY FABRICATOR TO CHECK SIZES



Form

H-53 W/2-30 W/2-30

1) 34: 14:

6

Cutting

	Qty	Cutting Size	Form
Channel Jamb G04			
Silicone Sill G10			
Head G01			
		2 Doors	
	Otv	Cutting	Form

	Qty	
Stile G05	4	
Top Rail G06	2	
Bottom Rail G06	2	

Height Width

Panel	Height
Size	Width

Stile G05

Top Rail G06 Bottom Rail G06

Panel

Size

2	H-87
	W/2-14

Size

	3 Doors	
Qty	Cutting Size	Form
6		H-53
3		W/3-24
3		W/3-24

3	H-87
	W/3-8

	4 Doors	
Qty	Cutting Size	Form
8		H-53
4		W/4-22
4		W/4-22

Height	4	H-87
Width		W/4-6

Stile G05	
Top Rail G06	
Bottom Rail G06	

Panel	Height
Size	Width





Channel Jamb G04

Wrap Over Sill G09

Head G01

## **CUTTING SHEETS**

#### CHANNEL JAMB/WRAP OVER SILL (G09)



#### THESE CUTTING SIZES ARE A GUIDE ONLY **FABRICATOR TO CHECK SIZES**

Qty	Cutting Size	Form
[		
2		
1		
1		

Stile G05	
Top Rail G06	
Bottom Rail G06	

Panel	Height
Size	Width

1		
	2 Doors	
Qty	Cutting Size	Form
4		H-59
2		W/2-30

2	H-93
	W/2-14

W/2-30

2

	3 Doors	
Qty	Cutting Size	Form
6		H-59
3		W/3-24
3		W/3-24

3	H-93
	W/3-8

	4 Doors	
Qty	Cutting Size	Form
8		H-59
4		W/4-22
4		W/4-22

4	H-93
	W/4-6

Stile G05 Top Rail G06 Bottom Rail G06

Panel	Height
Size	Width

Stile G05
Top Rail G06
Bottom Rail G06

Panel	Height
Size	Width

49 Esther Street, Belmont WA 6104



**?:** (08) 9479 3433 sales@comsupply.com.au





49 Esther Street, Belmont WA 6104



₽: (08) 9479 3433 sales@comsupply.com.au

